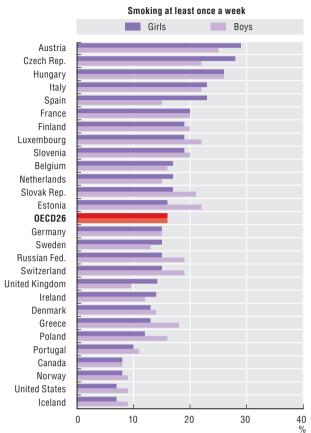
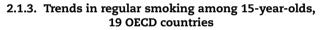
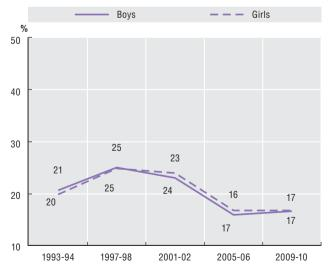
2.1. Smoking and alcohol consumption among children

2.1.1. Smoking among 15-year-olds, 2009-10



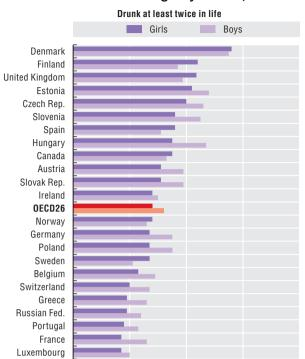
Source: Currie et al. (2012). **StatLink StatLink** http://dx.doi.org/10.1787/888932916401





Source: Currie et al. (2000); Currie et al. (2004); Currie et al. (2008); Currie et al. (2012); WHO (1996).

StatLink and http://dx.doi.org/10.1787/888932916439



2.1.2. Drunkenness among 15-year-olds, 2009-10

Source: Currie et al. (2012).

Netherlands

United States

Iceland

Italy

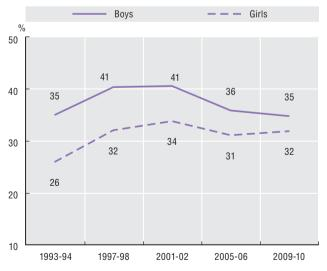
0

StatLink and http://dx.doi.org/10.1787/888932916420

40

2.1.4. Trends in repeated drunkenness among 15-year-olds, 19 OECD countries

20



Source: Currie et al. (2000); Currie et al. (2004); Currie et al. (2008); Currie et al. (2012); WHO (1996).

StatLink 🖏 http://dx.doi.org/10.1787/888932916458

80

%

60